NOTES: UNLESS OTHERWISE SPECIFIED

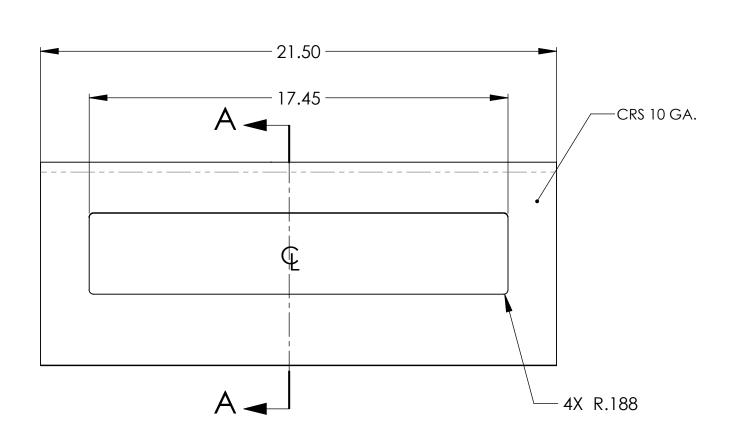
1. MATERIAL: NOTED.

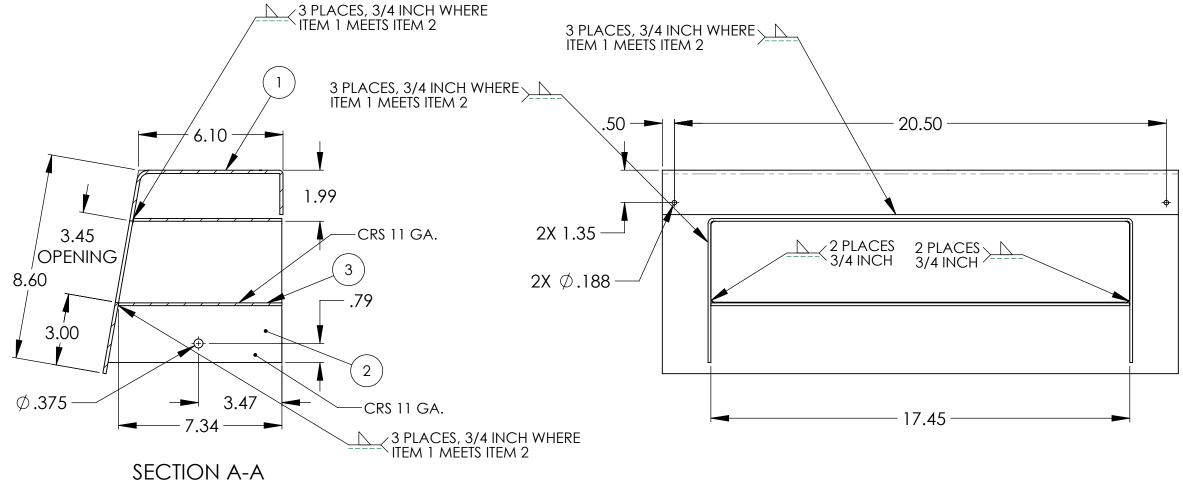
2. FINISH: AFTER ASSEMBLY.

3. ALL DIMENSIONS ARE IN INCHES UNLESS OTHERWISE SPECIFIED.

INSTALLATION: FOR 6 INCH CURB, INVERT OF CURB-O-LET TO BE 1/2 INCH ABOVE FLOW LINE \pm 1/4 INCH, FOR 8 INCH CURBS BOTTOM OF CURB-O-LET TO BE INBEDDED IN CONCRETE \pm 1/4 INCH.

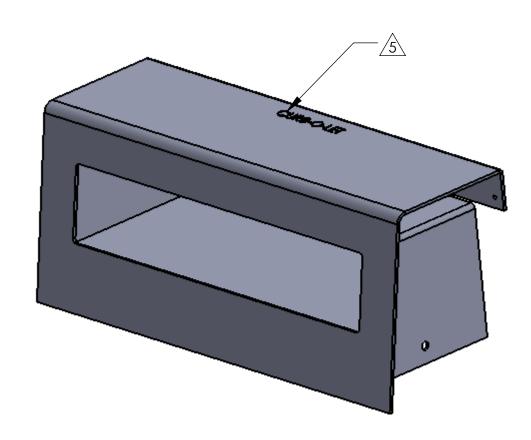
5 STAMP COMPANY NAME IN 1/2" HIGH LETTERS APPROXIMATELY WHERE SHOWN .02-.04 DEEP.





APPROVED BY THE CITY OF LOS ANGELES

BUREAU OF ENGINEERING/PUBLIC WORKS



Supplied By:

TRENCHDRAIN

877-903-7246

www.trenchdrainsupply.com

ITEM NO.	PART NUMBER	DESCRIPTION	QTY.
1	TCD317-1NS	COVER	1
2	TCD317-2NS	BRACKET	1
3	TCD317-3NS	PLATE	1

SCALE: 1:4 WEIGHT:

SHEET 1 OF 1

REVISIONS

DATE

09/21/16

06-13-17

07/07/17

APPROVED

DESCRIPTION

RELEASE FOR PRODUCTION

CHANGED OPENING DIMS

CLARIFIED DIMENSIONS

ADDED CITY APPROVAL

_		<u> </u>	100317-3113				FLAIC		ı	
			UNLESS OTHERWISE SPECIFIED:		NAME	DATE		•		
			DIMENSIONS ARE IN INCHES	DRAWN	D.C.	08/13/16				
_			TOLERANCES: FRACTIONAL ±	CHECKED			TITLE:			
			ANGULAR: MACH ± BEND ± TWO PLACE DECIMAL ±	ENG APPR.			TOD017 NC ACC		ADLV	
PROPRIETARY AND CONFIDENTIAL THE INFORMATION CONTAINED IN THIS DRAWING IS THE SOLE PROPERTY OF <insert company="" here="" name="">. ANY REPRODUCTION IN PART OR AS A WHOLE WITHOUT THE WRITTEN PERMISSION OF</insert>			THREE PLACE DECIMAL ± INTERPRET GEOMETRIC	MFG APPR.			TCD317-NS ASSI	22FV	=WRL1	
				Q.A.						
			TOLERANCING PER:	COMMENTS:		•	1			
			MATERIAL				SIZE DWG. NO.	.10	REV	
	NEXT ASSY	USED ON	FINISH				C TCD317-	<i>I</i> 72		
<insert company="" here="" name=""> IS</insert>	APPI	ICATION	DO NOT SCALE DRAWING	1			SCALE: 1:4 WEIGHT:	SHEF	T 1 OF 1	

APPLICATION

DO NOT SCALE DRAWING